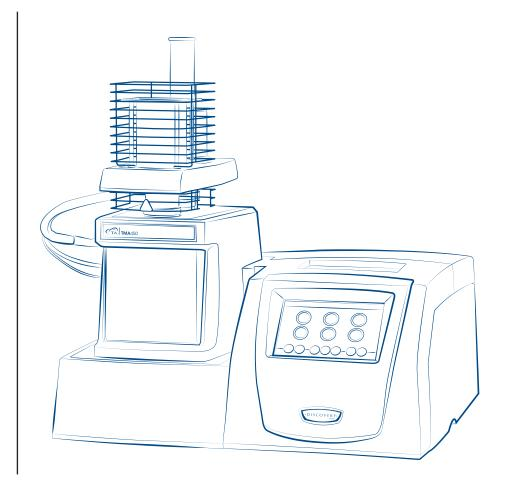




DISCOVER the WORLD'S FINEST THERMOMECHANICAL ANALYZER

DISCOVER a TMA that delivers

Superior Performance
Unmatched Sensitivity
Maximum Versatility



DISCOVERY TMA THERMOMECHANICAL ANALYSIS

TA Instruments invites you to experience the finest in Thermomechanical Analyzers, the Discovery TMA 450. Discover the advanced engineering and attention to detail that provides enhancements in every aspect of performance and a new level of user experience. Featuring advanced testing capabilities and the widest range of fixtures, the Discovery TMA 450 is sure to meet and exceed your expectations.

It's never been easier to get great TMA data!

Features and Benefits:

- Non-contact, friction-free motor delivers forces from 0.001 N to 2 N enabling measurements on the widest range of samples, from soft compressible elastomers to stiff composite materials.
- Wide-range, high-resolution measurement transducer accommodates sample lengths up to 26 mm and a measuring range of ±2.5 mm with resolution as low as 15 nm for an accurate dimensional change measurement.
- Advanced testing modes of Modulated TMA (MTMA[™]), Dynamic TMA, Creep and Stress Relaxation extend capabilities and empower users with even
 more valuable information about the mechanical behavior of materials.
- * Convenient Mechanical Cooling Accessory (MCA 70) provides temperature control to -70°C without the cost or hassle of liquid nitrogen.
- Powerful TRIOS software delivers exceptional user experience and ease-of-use in a combined package for instrument control, data analysis, and reporting, reducing training times and raising productivity to new levels.
- New, innovative, "app-style" touch screen puts instrument functionality simply One-Touch-Away™, enhancing usability and making it easier than ever to get great data.
- Every instrument comes with a commitment to quality backed by the industry's ONLY five-year furnace warranty for peace of mind.



With the ever-increasing demands for higher performing materials to meet the needs of challenging applications, understanding how a material reacts to its environment is more important than ever. Meeting and exceeding industry standards* for testing, the Discovery TMA 450 provides information about the material's coefficient of linear thermal expansion (CTE), shrinkage, softening, glass transition temperatures, and much more. The advanced options can be used to obtain viscoelastic properties such as the material's stiffness (modulus), damping properties (tan delta), creep, and stress relaxation. The TMA 450 is particularly useful for measuring these material properties locally, especially in manufactured components or assemblies where compatibility of materials is paramount.

^{*} ASTM E831, E1545, D696, D3386 and ISO 11359: Parts1-3

TECHNOLOGY INSTRUMENT DESIGN

TA Instruments' engineering experience in design allows us to seamlessly integrate critical furnace, dimension measurement, and atmosphere-control components, which meld with powerful TRIOS software to ensure configuration flexibility and maximum versatility on the Discovery TMA 450.

Furnace

The TMA 450 features a highly-responsive low-mass furnace designed for the most precise control of temperature from -150°C to 1000°C and stable heating rates in the range of 0.1 to 100°C/min. The furnace ensures the superior baseline performance required for accurate dimension change measurements, as well as the dynamic temperature control required for Modulated TMA™ operation. The air-cool feature facilitates experiment turnaround times in as little as 10 minutes, significantly improving laboratory productivity. The integrated Inconel® 718 Dewar atop the furnace enables liquid nitrogen cooling to -150°C, or the instrument can be connected to the optional nitrogen-free Mechanical Cooling Accessory (MCA 70) for cooling to -70°C. In addition to a wider temperature range, cooling provides the ability to perform cyclic heating/cooling experiments, as well as further improving experiment turnaround times.

Sample Stage

The sample stage and probes are made of quartz and are optimized for an operational range of -150°C to 1000°C. Quartz is an ideal material because of its rigidity, inertness to corrosion, and very low thermal expansivity. The easily accessible stage simplifies probe or fixture installation, sample mounting, and thermocouple placement. The quartz probes are designed to be used in expansion, penetration, flexural (3-point bend) and tension modes of deformation. An integrated dual-input gas module provides purge gas atmosphere (air, argon, helium, or nitrogen) to the sample area to a maximum flow rate of 200 mL/min.

High Performance Displacement Transducer

At the heart of the TMA 450 is a displacement transducer, which directly measures sample dimension change with great precision and accuracy over a wide displacement and temperature range (-150 to 1000°C).


The measurement system provides 15 nm resolution and ± 2.5 mm dynamic range for samples up to 26 mm in length. The displacement transducer is isolated from temperature drift ensuring stable baseline performance and repeatability.

Friction-Free Force Motor

A non-contact motor provides a friction-free controlled force to the sample over a range of 0.001 to 1 N.The force can be increased to 2 N by addition of weights.

The precision control of the force motor generates the static, ramped, or oscillatory dynamic forces necessary for quality measurements in all deformation modes. From standard temperature ramps using a controlled force, to small amplitude dynamic TMA, the Discovery TMA 450 is outfitted to capture a broad spectrum of material properties with the highest level of sensitivity and accuracy.

Inconel® is a registered trademark of Special Metals Corporation



TECHNOLOGY | TEST FIXTURES

Expansion

Expansion measurements determine a material's coefficient of thermal expansion (CTE), glass transition temperature (Tg), and compression modulus. A flat-tipped standard expansion probe is placed on the sample (a small static force may be applied), and the sample is subjected to a temperature program. Probe movement records sample expansion or contraction. This test is used with most solid samples. The larger surface area of the macro-expansion probe facilitates analysis of soft or irregular samples, powders, and films, and the volumetric fixture allows the determination of volumetric coefficient of thermal expansion.

Penetration

Penetration measurements use an extended tip probe to focus the drive force on a small area of the sample surface. This provides precise measurement of glass transition (Tg), softening, and melting behavior. It is valuable for characterizing coatings without their removal from a substrate. The probe operates like the expansion probe, but under a larger applied stress. The hemispherical probe is an alternate penetration probe for softening point measurements in solids.

Tension


Tensile studies of the stress/strain properties of films and fibers are performed using a film/fiber probe assembly. An alignment fixture permits secure and reproducible sample positioning in the clamps. Application of a fixed force is used to generate stress/strain and modulus information. Additional measurements include shrinkage force, Tg, softening temperatures, cure, and cross-link density. Dynamic tests (e.g. Dynamic TMA, Modulated TMATM) in tension can be performed to determine viscoelastic parameters (e.g., E', E", tan delta), and to separate overlapping transitions.

3-Point Bending

In this bending deformation (also known as flexure), the sample is supported at both ends on a two-point quartz anvil atop the stage. A fixed static force is applied vertically to the sample at its center via a wedge-shaped quartz probe. This test is considered to represent "pure" deformation, since clamping effects are eliminated. It is primarily used to determine bending properties of stiff materials (e.g., composites) and for distortion temperature measurements. Dynamic measurements are also available with the TMA 450EM, where a special low-friction metallic anvil replaces the quartz version.

Expansion Macro-Expansion Volumetric Penetration

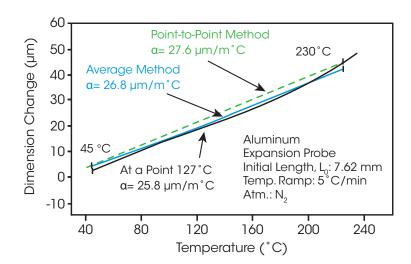
White the second control of the second



TECHNOLOGY | TEST FIXTURES & APPLICATIONS

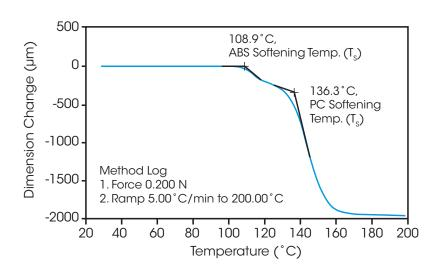
Expansion, Macro-Expansion, & Volumetric Accurate Coefficient of Thermal Expansion Measurements

This example demonstrates the use of the expansion probe to accurately measure CTE changes in an aluminum sample over a 200°C temperature range. TRIOS software permits analysis of the curve slope using a variety of methods to compute the CTE at a selected temperature or over a range.



Penetration & Hemispherical Softening Temperature (T_s) Determination

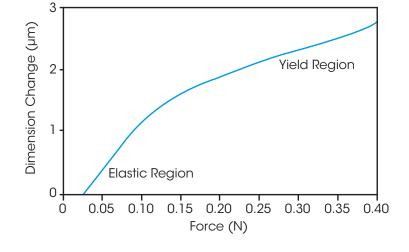
The penetration fixture was used to test polycarbonate/acrylonitrile-butadiene-styrene (PC/ABS), an amorphous thermoplastic blend, at a controlled heating rate of 5°C/min and a constant force of 0.2 N. Conditions outlined in ASTM E1545 and ISO 11359 were followed in the assignment of the softening temperature/glass transition by penetration. The softening points are easily detected as a negative deflection in dimension change, and individual softening points were observed for each component of this blend.



Tension

Fiber Stress/Strain Measurements

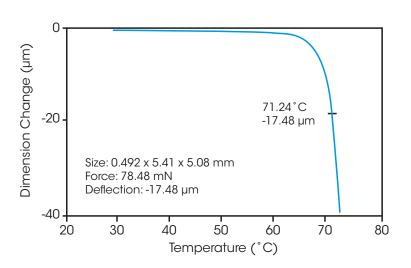
Stress/strain measurements are widely used to assess and compare materials. The figure to the right the different regions of stress/strain behavior in a 25 mm polyamide fiber in tension, subjected to a force ramp at a constant temperature. The fiber undergoes an instantaneous deformation followed by retardation, then a linear stress/strain response, and finally yield elongation. Other parameters (e.g., yield stress, Young's modulus) can be determined.



3-Point Bending

Material Performance and Selection

The figure to the left is an example of a 3-point bending test (flexure probe) experiment on a polyvinyl chloride (PVC) sample using the ASTM International Test Method E2092 to determine the distortion temperature or "deflection temperature under load" (DTUL). This test specifies the temperature at which a sample of defined dimensions produces a certain deflection under a given force. It has long been used for predicting material performance.



TMA 450 RH | DEDICATED HUMIDITY INSTRUMENT

The ALL NEW TMA 450 RH is a stand-alone instrument that allows for controlled relative humidity experiments over both wide temperature and RH ranges. Measure CHE, CTE*, track Tg changes, and perform dynamic experiments, all under a controlled RH environment.

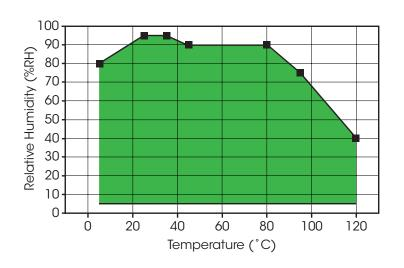
Features and Benefits:

- Broadest range of RH and Temperature of any instrument on the market (See graph below).
- Widest range of low-expansion quartz fixtures providing industry-leading baseline flatness for superior dimension change measurements.
- Non-contact, friction-free motor delivers forces from 0.001 N to 2 N enabling measurements on the widest range of samples.
- Advanced modes for dynamic, creep, stress relaxation, or isostrain experiments.
- Powerful TRIOS software combines instrument control, data analysis, and reporting in an integrated package to deliver an exceptional user experience.
- Innovative, "app-style" touch screen enhances usability by putting instrument functionality simply One-Touch Away™.

The TMA 450 RH includes the following:

- 1 Fully engineered and integrated sample chamber specifically designed to provide the most precise temperature and humidity controlled environment on the market
- 2 The TMA RH Accessory that contains the gas humidifier and controls the flow of humidified gas to the sample chamber.
- 3 A heated vapor transfer line connecting the TMA RH Accessory to the sample chamber. The transfer line is maintained above the vapor dew point for transfer of the vapor without condensation.
- * Over temperature range of 5 120°C

Discovery TMA RH Specifications	
Temperature Range	5 - 120°C
Temperature Precision	±0.1°C
Heating/Cooling Rate	0.1 - 1 °C/min
Humidity Range	5 - 95 % (see chart)
Humidity Accuracy	5 - 90% ±3% >90 - 95% ±5%
Humidity Ramp Rate	0.1 - 2 %RH/min
Maximum Sample Size	26 mm
Measurement Precision	±0.1%
Sensitivity	15 nm
Force Range	0.001 – 2 N
Frequency Range	0.01 – 2 Hz

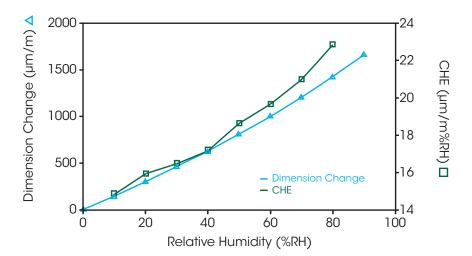




TMA 450 RH | HUMIDITY APPLICATIONS

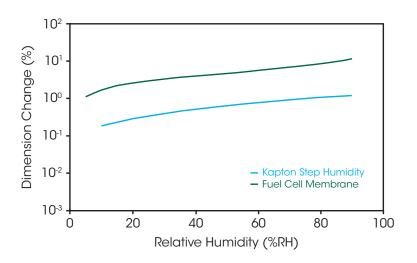
Assessing CHE

The expansion or swelling of a material due to water uptake is dependent on the material's coefficient of hygroscopicity (CHE). The plot to the right measures this property for Kapton, an important polyimide used in the electronics industry. The plot is a sorption isotherm produced from a stepped humidity experiment. Also shown is the calculated CHE between successive points.



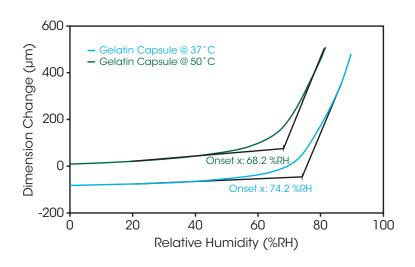
Comparing Hygroscopicity

Perflurosulfonic Acid (PFSA) films, also known as proton exchange membranes, are used extensively in new battery technology. Many advanced polymers must be tested for responses to humid conditions. The plot to the right the comparison of the hygroscopicity of commercial film compared against the Kapton data above. The PFSA film has approximately an order of magnitude larger response to humidity than the Kapton.



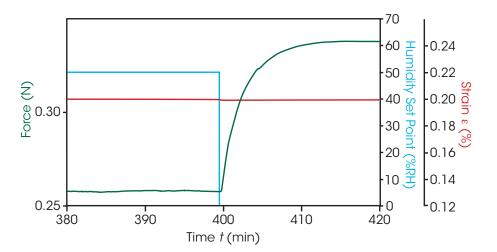
Detecting Tg

Glass transitions are sensitive to water uptake, as the water acts as a plasticizer. Detecting and tracking changes in Tg are critical to material function and storage. The plot to the right shows the Tg of a gelatin used in pharmaceutical drug capsules captured with a RH ramp of 2%/min at 37 and 50°C. At higher temperatures, the Tg is shifted to lower RH levels due to higher water uptake and resultant plasticization.



Shrinking on Drying

Many materials shrink while drying, and it is important to be able to understand the forces involved. In the plot on the right, a polymer film is held under isostrain conditions of 0.2% and the force necessary to maintain this strain is tracked during a rapid change in humidity from 50 to 0%. The increase in force necessary to maintain the strain constant is clearly measured.







TECHNOLOGY TRIOS SOFTWARE

TA Instruments' state-of-the-art software package uses cutting-edge technology for instrument control, data collection, and data analysis for thermal analysis and rheology. The intuitive user interface allows you to simply and effectively program experiments and move easily between processing experiments and viewing and analyzing data.



TRIOS Features:

- Control multiple instruments with a single PC and software package
- Overlay and compare results across techniques including TMA, DMA, DSC, TGA, SDT, and rheometers
- Unlimited licenses and free lifetime software upgrades
- One-Click analysis for increased productivity

Ease of Use

TRIOS software makes calibration and operation of the TMA 450 simple. Users can easily generate multiple calibration data sets under varying experimental conditions (e.g. different heating rates or gas selections) and seamlessly switch between them to match the experimental conditions used for sample testing. Real-time signals and the progress of running experiments is readily available, with the added capability of modifying a running method on the fly. TRIOS software offers a level of flexibility that is unmatched in the industry.



- Automated custom report generation comprising: experimental details, data plots and tables, analysis results
- Convenient data export to plain-text, PDF, CSV, XML, Excel®, Word®, PowerPoint®, and image formats
- Optional TRIOS Guardian with electronic signatures for audit trail and data integrity

Complete Data Record

The advanced data collection system automatically saves all relevant signals, active calibrations, and system settings. This comprehensive set of information is invaluable for method development, procedure deployment, and data validation.

Quick & Easy Calibration

TRIOS software makes calibrating the sample fixtures/probes and the TMA 450 effortless. Clear instructions, available on both the touch screen and TRIOS software, guide the operator through simple calibration steps that end with a summary report. The report provides calibration status at a glance and is stored with each data file to ensure data integrity.

The Most **VERSATILE CONTROL** and **ANALYSIS SOFTWARE**

Complete Data Analysis Capabilities

A comprehensive set of relevant tools are available for real-time data analysis, even during experiments. Gain actionable insights into your material behavior through a powerful and versatile set of features seamlessly integrated into TRIOS.

Standard SA Analyses:

- Alpha at X1 (CTE)
- Alpha at X1 to X2 (CTE)
- Alpha fit X1 to X2 (CTE)
- Onset and endset analysis
- Dimension change (absolute and %)
- Step transition
- Curve values at specific X or Y points
- 1st and 2nd derivatives
- Mathematical fitting: straight line, polynomial, or exponential
- Stress and strain curves

Advanced Analysis Capabilities on the TMA 450EM:

- Storage and loss moduli, with tan delta peak analysis when using Dvnamic TMA
- Deconvolution of the Total Dimension Change signal with Modulated TMA™ (MTMA™) into Reversing and Non-Reversing dimension change signals for separating expansion from contraction, shrinkage, and stress relaxation



TRIOS JSON Export Feature

Powerful human- and machine-readable data in an open standard

Unlock the power of your Thermomechanical Analyzers (TMA) data with the TA Instruments™ TRIOS JSON Export Feature, designed to revolutionize data management and utilization. This powerful new capability seamlessly integrates TRIOS Software data with data science tools, automation workflows, and lab systems such as LIMS, making data handling more efficient and accessible than ever before.

Key Features:

- Seamless Integration: Convert your TRIOS data into the open standard JSON format, JSON is available:
 - Automatically on every save (enabled in options)
 - Through manual export dialogs
 - As part of the "Send to LIMS" functionality
 - Via the "Batch" processing dialog or from the command line
 - In TRIOS AutoPilot
- Data Consistency: Our publicly available JSON schema helps ensure a consistent data structure, allowing you to write code once and apply it almost universally across most of your data files.
- Python Library: Open-sourced Python Library, TA™ Data Kit (available at github.com/TA-Instruments/tadatakit), to simplify your data ingestion or learn how to take advantage of the power of our data with our code examples.

With the TRIOS JSON Export Feature, you're not just collecting data – you're unlocking its full potential. Experience streamlined workflows, reliable results, and a community-driven approach to Thermomechanical Analyzers (TMA) analysis.



TA Instruments, TA, and TRIOS are trademarks of Waters Technologies Corporation. JULIA is a trademark of Julia-Hub, Inc. MATLAB is a trademark of The MathWorks, Inc. PYTHON is a trademark of Python Software Foundation.

THEORY | DISCOVERY TMA

Thermomechanical analysis (TMA) measures material dimensional changes under controlled conditions of force, atmosphere, time, and temperature. In the typical operation of a TMA, a small sample with parallel and flat surfaces is placed on a quartz stage near a thermocouple. A quartz probe is lowered against the specimen with a constant applied force. As the sample is heated or cooled, changes in dimension are measured by monitoring the motion of the quartz probe.

Meeting and exceeding industry standards* for testing, the Discovery TMA 450 provides information about the material's coefficient of linear thermal expansion (CTE), shrinkage, softening, glass transition temperature, heat deflection, and much more.

Advanced tests expand the capabilities of the Discovery TMA 450 to enable scientists and engineers to get the most out of their data and their instrument investment.

Standard Tests include:

- Temperature Ramp
- Force Ramp
- Isostrain
- Custom Edited Procedure

Advanced Tests (Enhanced Mode-EM) include:

- Stress Ramp
- Strain Ramp
- Creep
- Stress Relaxation
- Modulated TMA (MTMA™)
- Dynamic Temperature Ramp (Force Modulation)
- Manual (a combination of advanced test types)



^{*}ASTM E831, E1545, D696, D3386 and ISO 11359: Parts 1-3

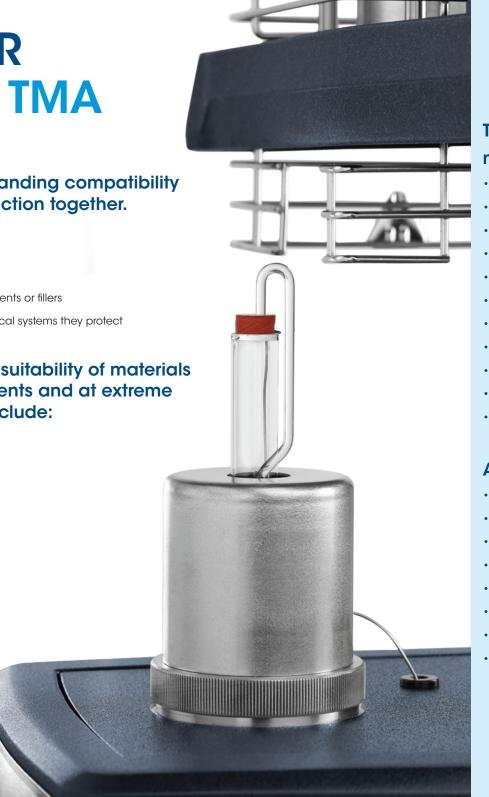
The **POWER** of **TMA**

TMA is critical for understanding compatibility of materials that must function together. Examples include:

- Coatings and their substrates
- Adjacent layers of laminates
- Resins or elastomers and their reinforcements or fillers
- Seals, or encapsulates, and the mechanical systems they protect

TMA helps determine the suitability of materials for use in harsh environments and at extreme temperature. Examples include:

- Brake linings
- Automotive gaskets
- Creep
- Window seals
- Solder joints
- Adhesives
- Protective coatings



Typical properties and behaviors measured by the TMA include:

- Linear thermal expansion
- Coefficient of thermal expansion (CTE)
- Phase transition temperatures
- Glass transition temperatures
- Shrinkage or contraction
- Softening points
- Volumetric expansion
- Delamination
- Residual cure reactions
- Stress
- Decomposition temperature

Advanced TMA tests provide:

- Storage and loss moduli (E', E")
- Damping properties (tan delta)
- Relaxation behavior
- Creep and recovery
- Stress relaxation
- Stress-strain curves
- Shrink force
- Deconvolution of simultaneous expansion and shrinkage

DISCOVERY TMA | STANDARD TMA APPLICATIONS

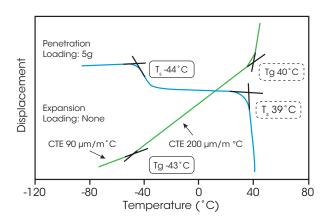
Standard Operational Tests

TMA measures material deformation changes under controlled conditions of force, atmosphere, time, and temperature. Force can be applied in compression, flexure, or tensile modes of deformation using specially-designed probes. TMA measures intrinsic material properties (e.g., expansion coefficient, glass transition, Young's modulus), plus processing/product performance parameters (e.g., softening points).

These measurements have wide applicability and can be performed by either the Discovery TMA 450 or TMA 450EM. The TMA 450 features a Standard set of tests (temperature ramp, force ramp, and isostrain), while the TMA 450EM additionally offers Stress/Strain, Creep, Stress Relaxation, Dynamic TMA, and Modulated TMATM.

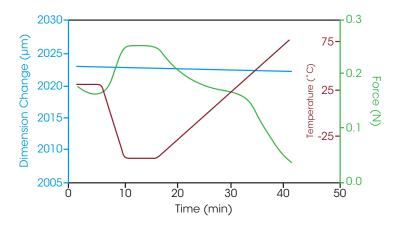
Intrinsic and Product Property Measurements

This figure shows expansion and penetration probe measurements of the Tg and the softening point of a synthetic rubber using a temperature ramp at constant applied force. The large CTE changes in the expansion plot indicate the transition temperatures. In penetration, the transitions are detected by the sharp deflection of the probe into the sample.



Shrinkage Force Testing

This figure illustrates a classic shrinkage force (isostrain) experiment in the tensile mode on a food wrapping film. The film was strained to 20% at room temperature for 5 minutes, cooled to -50°C and held for more than 5 minutes, then heated at 5°C/min to 75°C. The plot shows the force variation (shrinkage force) required to maintain a set strain in the film. This test simulates film use from freezer to the microwave.



Temperature Ramp | Monitor Displacement or Strain

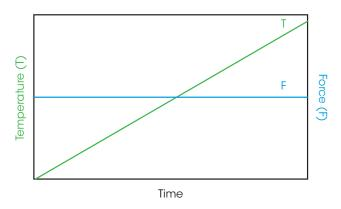
Force is held constant and displacement is monitored under a linear temperature ramp to provide intrinsic property measurements.

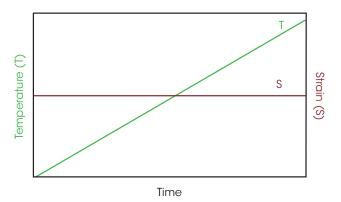
Isostrain | Monitor Force

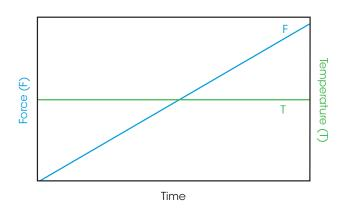
Strain is held constant and the force required to maintain the strain is monitored under a temperature ramp. This permits assessment of shrinkage forces in materials such as films/fibers.

Force Ramp | Monitor Displacement or Strain

Force is ramped and resulting strain is measured at constant temperature to generate force/displacement plots and modulus assessment.







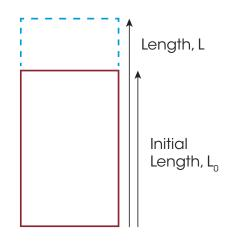
DISCOVERY TMA | STANDARD TMA APPLICATIONS

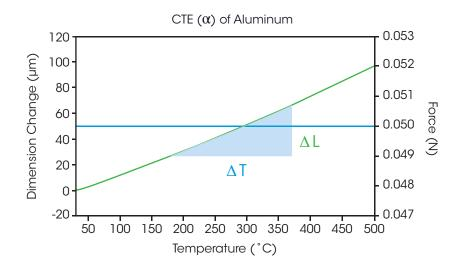
Coefficient of Thermal Expansion

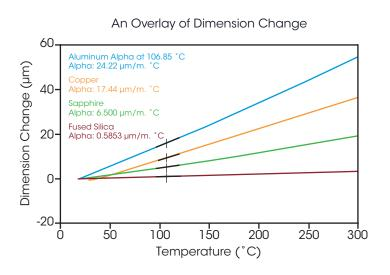
The most common property measured on a TMA is the coefficient of thermal expansion (CTE) per international standards documented in ASTM E831, D969, D3380 and ISO 11359 Parts 1-3. The CTE describes the mechanical expansion or contraction of a material at different temperatures. It is an important property of a material, and neglecting to take into account the effect temperature has on the physical size of materials has been known to cause product failures and delamination. The mean coefficient of thermal expansion (CTE) is calculated as:

$$\alpha = \frac{1}{L_0} \frac{\Delta L}{\Delta T}$$

where α is the mean coefficient of thermal expansion, ΔL is the expansion of the specimen (mm) over a specified temperature range, L0 is the initial specimen length (mm), and ΔT is the temperature change (°C) through the test. The CTE of a material is temperature dependent, and α is a reported mean for a particular temperature range.







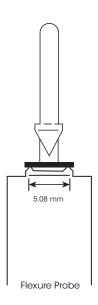
Distortion Temperature in 3-Point Bending

Heat Deflection Temperature (HDT) and Deflection Temperature Under Load (DTUL) are equivalent terms that reflect the temperature at which a material subjected to a 3-point bending load deforms to a pre-determined position. The actual force applied to the sample and the amount of deflection required depend upon the sample geometry.

ASTM standard E2092, and a related standard D648, defines DTUL as the temperature at which a precise strain (either 0.25 mm deflection or 0.20% strain as defined by sample dimensions in the procedure) ° occurs under a specific stress (either 455 or 1820 kPa). With the TMA, the loads (force) needed to achieve these stresses can be determined using the equation listed below.

$$F = 2/3 \frac{Sbd^2}{L}$$

where F is the force (N), S is stress (0.455 MPa [66 psi] or 1.82 MPa [264 psi]), b is the sample width (mm), d is the sample thickness (mm), and L is the sample length (5.08 mm as defined by the flexure probe geometry).



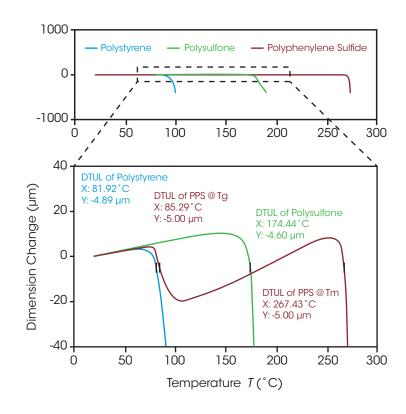
The deflection of the test specimen is recorded as a function of temperature at which the predetermined level of strain is observed. The deflection or dimension change is determined using the relationship in the equation shown below.

$$D = \frac{rL^2}{6d}$$
 where D is the TMA dimension change at center span (mm) and r is Sample strain (0.0020 or 0.20%).

Deflection temperature under load (DTUL) testing is easily conducted on the Discovery 450 TMA. Polystyrene, polysulfone, and polyphenylene sulfide were tested using the three-point flexure probe with a 0.455 MPa (66psi) load, 0.2% strain, and 2°C/min heating. The DTUL measurements of these materials distinguish between their ability to bare a load at elevated temperatures and determine the temperature where rigidity is lost. The deflection temperature of a material can be modified through reformulation with compatible resins and fiber reinforcement. DTUL tests with small specimens are quick and easily conducted on the Discovery TMA 450.

Calculated values for experimental force and dimensional change at center span when using conditions of 0.455 MPa stress, 0.2% strain, and a heating rate of 2°C/min.

Sample	Sample Width (b) x Thickness (d) x Length (L) (mm)		Dimensional Change at center span, D (µm)
Polystyrene	2.33 x 1.76 x 5.08	0.431	4.89
Polysulfone	2.30 x 1.87 x 5.08	0.480	4.60
Polyphenylene sulfide	2.36 x 1.72 x 5.08	0.417	5.00



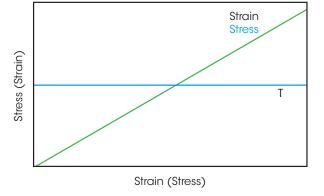
DISCOVERY TMA | ADVANCED TESTS & APPLICATIONS

Advanced Operational Tests

Advanced testing capabilities include TA's industry-leading Modulated TMATM for the most efficient separation of simultaneous expansion and contraction of a material, Dynamic TMA for viscoelastic properties by small amplitude, fixed-frequency sinusoidal deformation, and Creep/Stress Relaxation for viscoelastic behavior under transient conditions. These advanced options empower scientists and engineers with even more valuable information about the mechanical behavior of materials.

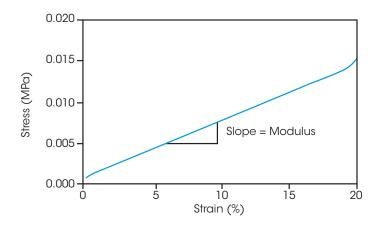
Stress/Strain Tests

Stress or strain is ramped, and the resulting strain or stress is measured at a constant temperature. Using customer-entered sample geometry factors, the data provides both stress/strain plots and related modulus information. In addition, calculated modulus can be displayed as a function of stress, strain, temperature, or time.



Film Tensile Testing

The figure to the right displays a strain ramp experiment at a constant temperature on a polymeric film in tension. The plot shows an extensive region where stress and strain are linearly related, and over which a tensile modulus can be directly determined. Quantitative modulus data can also be plotted as a function of stress, strain, time, or temperature. The results show the ability of the TMA 450EM to function as a mini tensile tester for films and fibers.



Creep and Stress Relaxation

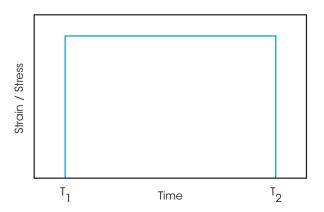
TMA can also measure viscoelastic properties using transient (creep or stress relaxation) tests. In a creep experiment, input stress is held constant, and resulting strain is monitored as a function of time. In a stress relaxation experiment, input strain is held constant, and stress decay is measured as a function of time. The data can also be displayed in units of compliance (creep test) and stress relaxation modulus (stress relaxation test).

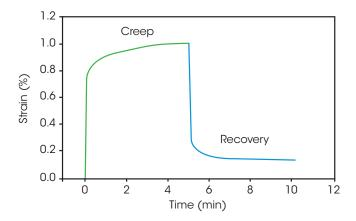
Creep Analysis

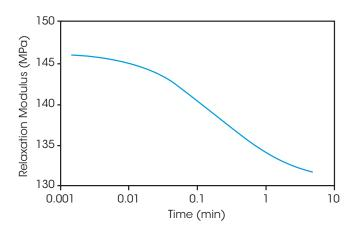
Creep tests are valuable in materials selection for applications where stress changes are anticipated. This example illustrates an ambient temperature creep study on a polyethylene film in tension. It reveals the instantaneous deformation, retardation, and linear regions of strain response to the set stress, plus its recovery with time, at zero stress. The data can also be plotted as compliance, and recoverable compliance, versus time.

Stress Relaxation Analysis

This figure shows a stress relaxation test in tension on the same polyolefin film used for the creep study in the previous example. A known strain is applied to the film and maintained while its change in stress is monitored. The plot shows a typical decay in the stress relaxation modulus. Such tests also help engineers design materials for end uses where changes in deformation can be expected.



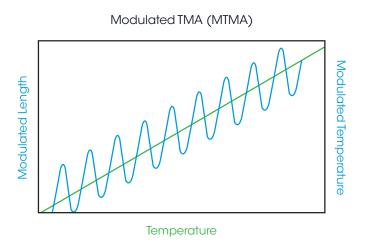




DISCOVERY TMA | ADVANCED TESTS & APPLICATIONS

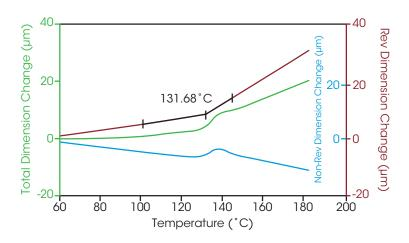
Modulated TMA™ (MTMA™)

TA's industry-leading Modulated TMA™ efficiently separates simultaneous expansion and contraction in a material. Through deconvolution of the total dimensional change, an event such as the glass transition °occurring in the same temperature region as stress relaxation is easily revealed. In Modulated TMA, the sample experiences the combined effects of a sinusoidal temperature oscillation overlaid on the traditional linear ramp. The output signals (after Fourier transformation of the raw data) are total displacement and the change in thermal expansion coefficient. Modulated TMA separates the total displacement into Reversing and Non-Reversing dimensional change signals. The reversing signal contains events attributable to dimension changes and is useful in detecting related events such as the Tg. The non-reversing signal contains events that relate to time-dependent kinetic processes (e.g., stress relaxation). This technique is unique to the TA Instruments Discovery TMA 450EM.



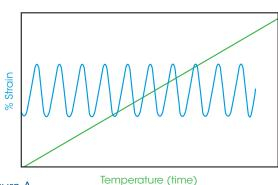
Separating Overlapping Transitions - Modulated TMA

The figure to the right shows an MTMA study to determine the Tg of a printed circuit board (PCB). The signals plotted are the total dimension change, plus its reversing and non-reversing components. The total signal is identical to that from standard TMA, but does not uniquely define the Tg. The component signals, however, clearly separate the actual Tg from the stress relaxation event induced by processing conditions of the PCB.



Dynamic TMA Tests

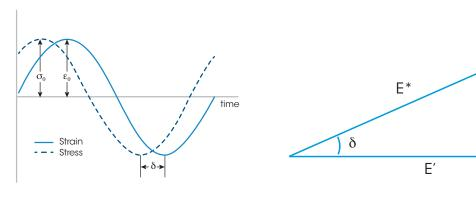
In Dynamic TMA (DTMA), a sinusoidal force and linear temperature ramp are applied to the sample (Figure A), and the resulting sinusoidal strain and sine wave phase difference (δ) are measured (Figure B). From this data, storage modulus (E'), loss modulus (E"), and δ (E"/E') are calculated as functions of temperature, time, or stress (Figure C). Dynamic TMA enables the scientist or engineer to obtain the viscoelastic behavior of materials.



Dynamic TMA Test

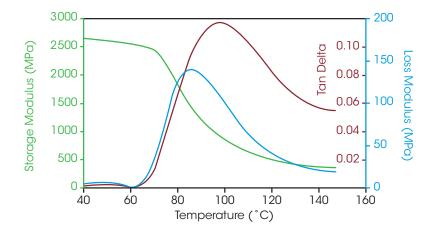


E"



$\mathbf{\epsilon}_{_{0}}$	Strain amplitude	
$\sigma_{_{\!\scriptscriptstyle{0}}}$	Stress amplitude	
δ	Phase angle	
$E^* = {}^{\sigma_0} / \epsilon_0$	Complex Modulus Total resistance to deformation	
E'=E* cos δ	Storage Modulus Elastic, solid-like resistance	
$\text{E"=E* sin }\delta$	Loss Modulus Viscous resistance, damping	
$tan \ \delta = ^{E''}\!\!/_{E'}$	Damping factor Relative amount of damping vs elastic resistance	

Figure C



Viscoelastic Property Determination - Dynamic TMA

This figure illustrates a dynamic test in which a semi-crystalline polyethylene terephthate (PET) film in tension is subjected to a fixed sinusoidal force during a linear temperature ramp. The resulting strain and phase data are used to calculate the material's viscoelastic properties (e.g., E', E'', and $\tan \delta$). The plotted data shows dramatic modulus changes as the film is heated through its glass transition temperature.

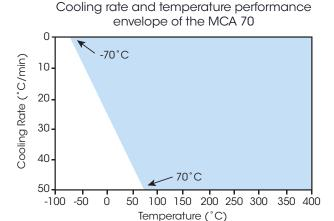
ACCESSORIES | MECHANICAL COOLING SYSTEM

Take advantage of the convenient Mechanical Cooling Accessory, the MCA 70, for unattended TMA and Modulated TMA™ (MTMA™) operation over a broad temperature range. The MCA 70 is ideal for cyclic heating/cooling experiments that are increasingly being used by manufacturers to test materials under conditions of actual use.

Temperature Cycle Testing (TCT) determines the ability of parts to withstand extremely low and high temperatures and cyclical exposures to these extremes. A mechanical failure resulting from cyclical thermomechanical loading is known as a fatigue, so temperature cycling primarily accelerates fatigue failures. The MCA 70 makes it easier than ever to study a materials' response to extreme changes in temperature.

MCA 70 Features and Benefits:

- Two-stage refrigeration system that provides a temperature range of -70°C to 400°C
- Sealed system eliminates the need for liquid nitrogen cooling
- Enables cycling, Modulated TMA, controlled, and ballistic cooling experiments
- Safe, convenient, and continuous cooling operation for your laboratory needs



*Obtained under an inert nitrogen atmosphere



^{*}Performance may vary slightly, depending on laboratory conditions

PERFORMANCE SPECIFICATIONS

Specifications	Discovery TMA 450EM	Discovery TMA 450
Temperature Range (max)	-150 to 1000°C	-150 to 1000°C
Temperature Precision	±1°C	±1°C
Heating Rate	0.1 to 150°C/min	0.01 to 150°C/min
Furnace Cool Down Time (air cooling)	<10 min from 600°C to 50°C	<10 min from 600°C to 50°C
Maximum Sample Size - solid	26 mm (L) x 10 mm (D)	26 mm (L) x 10 mm (D)
Maximum Sample Size - film/fiber		
Static Operation	26 mm (L) x 1.0 mm (T) x 4.7 mm (W)	26 mm (L) x 1.0 mm (T) x 4.7 mm (W)
Dynamic Operation	26 mm (L) x .35 mm (T) x 4.7 mm (W)	
Measurement Precision	± 0.1%	± 0.1%
Sensitivity	15 nm	15 nm
Displacement Resolution	<0.5 nm	<0.5 nm
Dynamic Baseline Drift	<1 µm (-100 to 500°C)	<1 µm (-100 to 500°C)
Force Range	0.001 to 2 N	0.001 to 2 N
Frequency Range	0.01 to 2 Hz	
Dual Input Gas Delivery Module	•	•
Atmosphere (static or controlled flow)	Argon, Helium, Nitrogen, and Air	Argon, Helium, Nitrogen, and Air

Operational Tests	TMA 450EM	TMA 450
Standard (Temperature ramp, Force ramp, Isostrain)	•	•
Stress/Strain	•	0
Creep	•	0
Stress Relaxation	•	0
Dynamic TMA (DTMA)	•	0
Modulated TMA™ (MTMA™)	•	0

Controlled Rate	To Lower Temperature
50°C/min	70°C
20°C/min	-15°C
10°C/min	-40°C
5°C/min	-55°C
2°C/min	-65°C

MCA 70 Controlled Cooling Rates, from 400°C (upper limit)

[•] Available as a standard feature • O Available as an optional upgrade

^{*}Performance may vary slightly, depending on laboratory conditions



At TA Instruments, we've been refining thermal analysis technology for over 50 years and we're the <u>only</u> company to provide a 5-year warranty on TMA furnaces.





AMERICAS

New Castle, DE USA
Lindon, UT USA
Wakefield, MA USA

Eden Prairie, MN USA

Chicago, IL USA

Irvine, CA USA

Montreal, Canada

Toronto, Canada

Mexico City, Mexico

São Paulo, Brazil

UROPE

Hüllhorst, Germany

Eschborn, Germany

Elstree, United Kingdom

Brussels, Belgium

Etten-Leur, Netherlands

Paris, France

Barcelona, Spain

Milano, Italy

Warsaw, Poland

Prague, Czech Republic

Solna, Sweden

Copenhagen, Denmark

ASIA & AUSTRALIA

Shanghai, China

Beijing, China

Tokyo, Japan

Seoul, South Korea

Taipei, Taiwan

Guangzhou, China

Petaling Jaya, Malaysia

Singapore

Bangalore, India

Sydney, Australia



TA Instruments and Waters are trademarks of Waters Corporation. All other trademarks are the property of their respective owners.

©2024 Waters Corporation. All rights reserved. July 2024 TA00004EN Rev. A

TA Instruments

159 Lukens Drive New Castle, DE 19720 U.S.A. T: 1 302 427 4000 F: 1 302 427 4041

www.tainstruments.com www.waters.com

Waters Corporation 34 Maple Street Milford, MA 01757 U.S.A. T: 1 508 478 2000 F: 1 508 872 1990